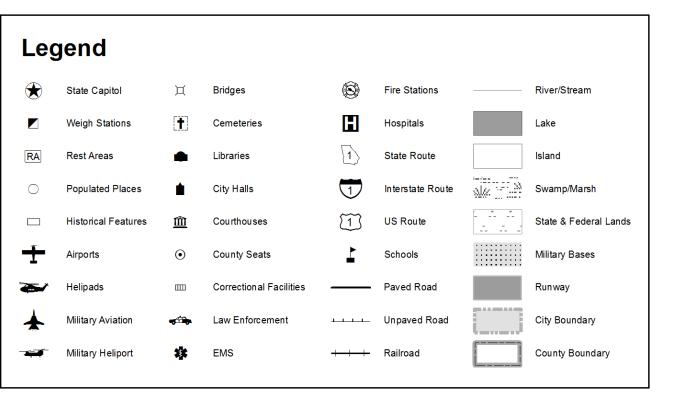




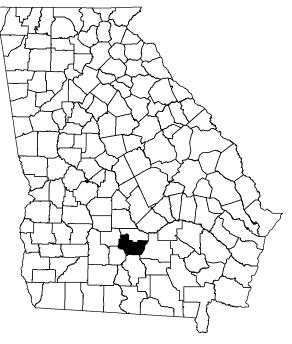
- For additional information or access to the written records, please contact the Office of Transportation Data at (404) 347-0701 or by email at: OTDCustomerService@dot.ga.gov.
- A LIST OF MAPS CREATED AND MAINTAINED BY THE DEPARTMENT OF TRANSPORTATION IS AVAILABLE. FOR MORE INFORMATION AND THE LIST OF DATA SOURCES, PLEASE VISIT http://www.dot.ga.gov/DS/Maps

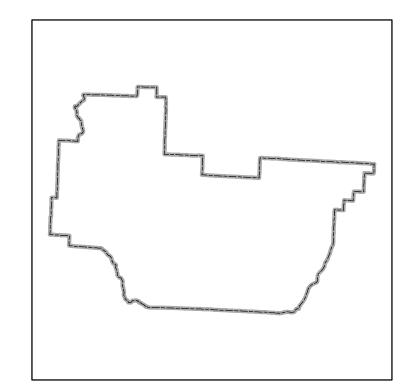


IN COOPERATION WITH U.S. DEPARTMENT OF TRANSPORTATION









County Population, Census 2020 Total County Mileage 9,666 542 **IRWIN COUNTY**