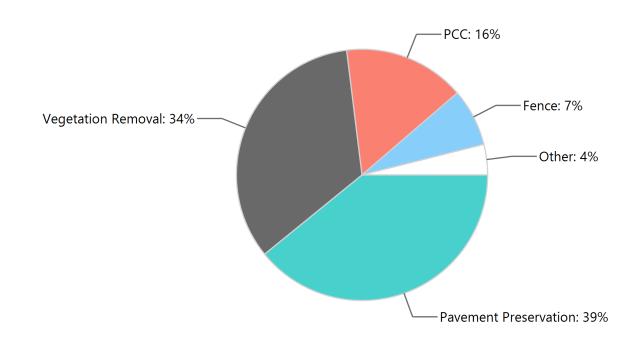


Statewide	Q1	Q2	Q3	Q4	FY Total
Pavement Preservation	\$12,832,740	\$8,409,827	\$6,658,359	\$6,724,066	\$34,624,992
Vegetation Removal	\$2,507,836	\$5,487,076	\$4,093,944	\$1,737,266	\$13,826,122
PCC	\$4,325,000	\$500,000	\$2,325,000	-	\$7,150,000
Drainage	\$2,150,000	\$2,275,000	\$1,713,000	\$375,000	\$6,513,000
Fence	-	\$1,740,000	\$870,000	\$750,000	\$3,360,000
Operational Improvements	\$614,000	\$1,000,000	\$420,000	-	\$2,034,000
Striping	\$250,000	\$800,000	\$805,000	\$100,000	\$1,955,000
Landscaping	\$210,000	-	\$1,300,000	\$200,000	\$1,710,000
Bridge	\$1,350,000	-	\$100,000	-	\$1,450,000
Signs	\$207,000	\$400,000	\$300,000	-	\$907,000
Tree Cutting	\$398,000	-	\$398,000	-	\$796,000
Sound Wall Repair	\$300,000	-	\$250,000	-	\$550,000
Herbicide	\$250,000	-	-	-	\$250,000
Guardrail	\$50,000	-	-	-	\$50,000
Total	\$25,444,576	\$20,611,903	\$19,233,303	\$9,886,332	\$75,176,114

Data are sourced from spreadsheets sent to METRICS staff in May 2021

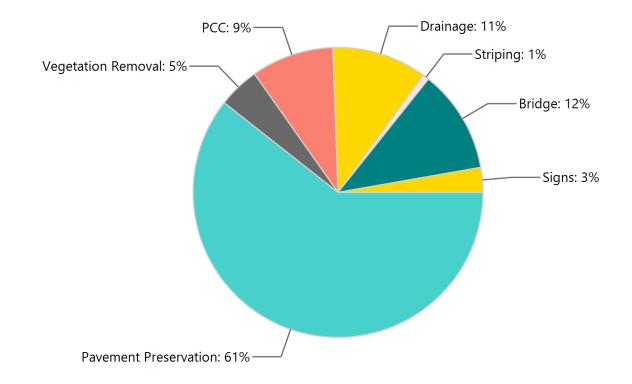
Report Generated: 10/28/2021 5:50:20 AM



Di	strict 1	Q1	Q2	Q3	Q4	FY Total
	Pavement Preservation	\$1,500,000	\$700,000	\$1,100,000	\$1,200,000	\$4,500,000
	Vegetation Removal	\$900,000	\$900,000	\$1,100,000	\$1,000,000	\$3,900,000
	РСС	\$1,100,000	-	\$700,000	-	\$1,800,000
	Fence	-	\$850,000	-	-	\$850,000
	Striping	-	\$200,000	-	-	\$200,000
	Landscaping	-	-	-	\$200,000	\$200,000
	Sound Wall Repair	\$50,000	-	-	-	\$50,000
Total		\$3,550,000	\$2,650,000	\$2,900,000	\$2,400,000	\$11,500,000

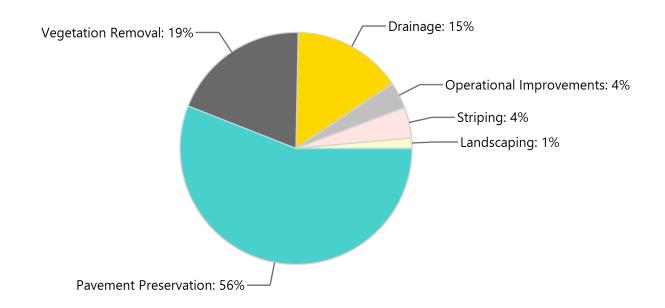






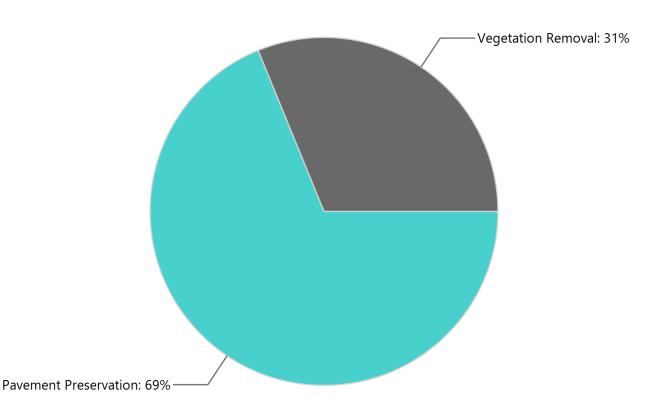
District 2	Q1	Q2	Q3	Q4	FY Total
Pavement Preservation	\$1,557,210	\$1,056,550	\$2,506,117	\$1,460,035	\$6,579,912
Vegetation Removal	-	\$500,000	-	-	\$500,000
PCC	-	-	\$1,000,000	-	\$1,000,000
Drainage	\$650,000	-	\$500,000	-	\$1,150,000
Striping	-	-	\$75,000	-	\$75,000
Bridge	\$1,250,000	-	-	_	\$1,250,000
Signs	-	-	\$300,000	-	\$300,000
Total	\$3,457,210	\$1,556,550	\$4,381,117	\$1,460,035	\$10,854,912





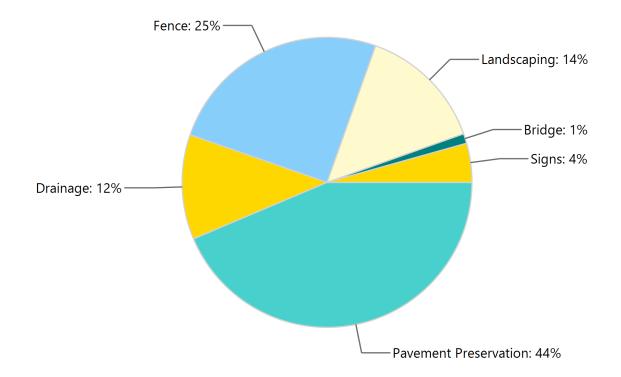
Dis	strict 3	Q1	Q2	Q3	Q4	FY Total
	Pavement Preservation	\$3,181,682	\$5,003,277	-	-	\$8,184,959
	Vegetation Removal	\$952,836	\$426,953	\$1,450,000	-	\$2,829,789
	Drainage	\$1,500,000	-	\$738,000	-	\$2,238,000
	Operational Improvements	\$114,000	-	\$420,000	_	\$534,000
	Striping	-	-	\$630,000	-	\$630,000
	Landscaping	\$210,000	-	-	_	\$210,000
То	tal	\$5,958,518	\$5,430,230	\$3,238,000	-	\$14,626,748





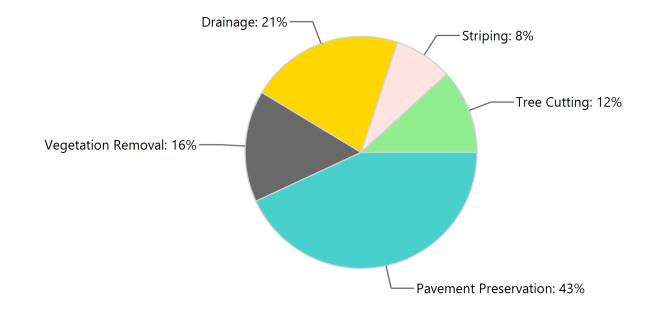
District 4	Q1	Q2	Q3	Q4	FY Total
Pavement Preservation	\$2,828,848	-	\$2,582,242	\$2,521,260	\$7,932,350
Vegetation Removal	-	\$2,910,123	\$346,944	\$337,266	\$3,594,333
Total	\$2,828,848	\$2,910,123	\$2,929,186	\$2,858,526	\$11,526,683





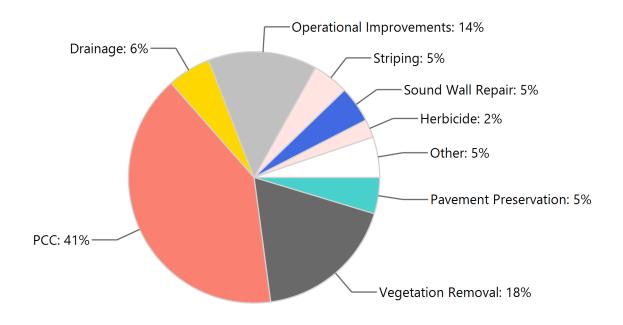
Di	strict 5	Q1	Q2	Q3	Q4	FY Total
	Pavement Preservation	\$2,765,000	-	_	\$1,250,000	\$4,015,000
	Drainage	-	\$1,075,000	-	-	\$1,075,000
	Fence	-	\$690,000	\$870,000	\$750,000	\$2,310,000
	Landscaping	-	-	\$1,300,000	-	\$1,300,000
	Bridge	-	-	\$100,000	-	\$100,000
	Signs	-	\$400,000	-	-	\$400,000
То	otal	\$2,765,000	\$2,165,000	\$2,270,000	\$2,000,000	\$9,200,000





Di	strict 6	Q1	Q2	Q3	Q4	FY Total
	Pavement Preservation	\$1,000,000	\$1,150,000	\$470,000	\$292,771	\$2,912,771
	Vegetation Removal	\$255,000	-	\$797,000	-	\$1,052,000
	Drainage	-	\$700,000	\$375,000	\$375,000	\$1,450,000
	Striping	\$250,000	\$100,000	\$100,000	\$100,000	\$550,000
	Tree Cutting	\$398,000	-	\$398,000	-	\$796,000
То	otal	\$1,903,000	\$1,950,000	\$2,140,000	\$767,771	\$6,760,771





Distri	ict 7	Q1	Q2	Q3	Q4	FY Total
Pa	vement Preservation	_	\$500,000	_	-	\$500,000
Ve	egetation Removal	\$400,000	\$750,000	\$400,000	\$400,000	\$1,950,000
PC	CC	\$3,225,000	\$500,000	\$625,000	-	\$4,350,000
Dr	rainage	_	\$500,000	\$100,000	-	\$600,000
Fe	nce	_	\$200,000	_	-	\$200,000
	perational provements	\$500,000	\$1,000,000	-	-	\$1,500,000
Str	riping	-	\$500,000	-	-	\$500,000
Bri	idge	\$100,000	-	_	-	\$100,000
Sig	gns	\$207,000	-	_	-	\$207,000
So	ound Wall Repair	\$250,000	_	\$250,000	-	\$500,000
He	erbicide	\$250,000	_	_	_	\$250,000
Gu	uardrail	\$50,000	_	_	_	\$50,000
Total		\$4,982,000	\$3,950,000	\$1,375,000	\$400,000	\$10,707,000